



We are as excited as you to see your fitment results.

We base our results on the assessment of the following traits -



INTEREST Based on the popular and widely used Holland theory which assesses individuals and careers from among six types; the recommendations are based on a Person to Environment fit.



ABILITIES Focuses on self assessment of a wide array of cognitive, psychomotor and physical abilities which helps an individual accomplish a wide range of career tasks effectively.



WORKSTYLE/PERSONALITY Based on personality traits that are critical for work and are identified in various personality tests like Five Factor Model/Big 5, Hogan, CPI etc.

Your career recommendations presented further are determined based on the above assessed traits and mapped to clusters and pathways which are described below -

CLUSTER: Career Clusters contains jobs requiring similar skills. In total there are 16 clusters and your top matches from them are presented.

PATIHWAY: Different Career Clusters are further categorized into pathways and your top recommendations also include fitment in these pathways.





SUMMARY OF RESULTS

Given below a summary of your Recommended career clusters, most suited pathways and a summary of your assessment results.

TOP RECOMMENDED CLUSTERS

RECOMMENDED STREAMS*



EDUCATION AND TRAINING

1.Teaching/Training



SCIENCE, TECHNOLOGY, ENGINEERING AND MATHEMATICS

1. Science and Math



HUMAN SERVICES

1. Counseling and Mental Health Services

2. Family and Community Services



HUMANITIES



SCIENCE (MATHS)







*: Streams suggested based on your top recommended cluster.

ASSESSMENT RESULTS (TOP3)

INTEREST

- Investigative
- Enterprising
- Social

ABILITIES

- Quantitative Abilities
- Spatial Abilities
- Psychomotor Abilities

WORKSTYLE/PERSONALITY

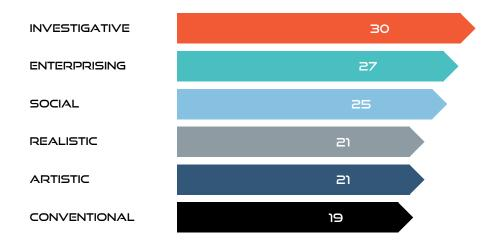
- Conscientiousness
- Practical Intelligence
- Adjustment

For any further guidance and clarifications contact us

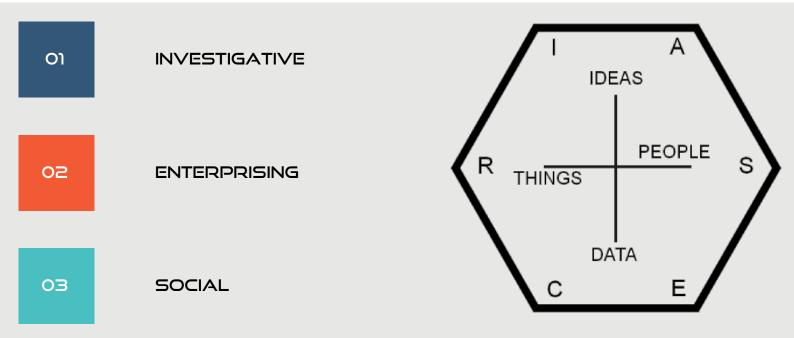
8469149288 | nimish@careernaksha.com

INTEREST ASSESSMENT RESULTS

The assessment of interests is based on Holland's theory. The theory states that people and the careers can be classified into a combination of six interest types and a good match leads to satisfaction, persistence and success. The types identified are Realistic, Investigative, Artistic, Social, Enterprising and Conventional and the results from your assessment are mentioned below



TOP 3 INTEREST AREAS



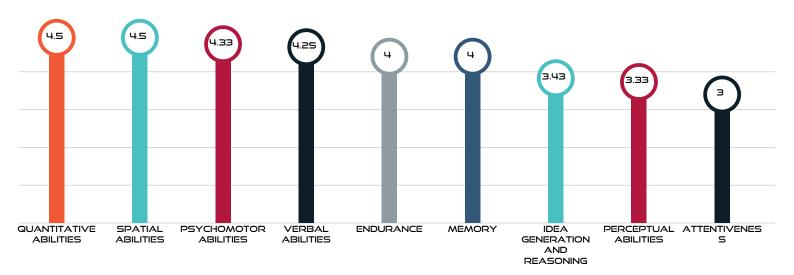


Civen below the onaracteratio and typical interests and abilities for the dix interest types		
INTEREST TYPE	INTEREST & ABILITIES	TYPICAL TRAITS
R - REALISTIC	 Like outdoor activities, building things and operating machines Good at jobs requiring mechanical and athletic abilities 	 Practical, frank, focused, persistent and action oriented Asocial, traditional, uninvolved and inflexible.
I-INVESTIGATIVE	 Like to watch, learn, analyze, design and solve problems. Good at math, science, research and data analysis jobs. 	 Curious, analytical, independent, creators & unconventional Work alone and thinkers
A - ARTISTIC	 Like to work in unstructured situations and come up creative solutions Good at language, literature, performing (theater or music) and visual arts 	 Imaginative, expressive, innovative, original and sensitive Disorderly, impulsive and non conforming
S-SOCIAL	 Like to work with people and are interested in helping others Good public speakers, enjoy training, instructing, counseling or curing others 	 Trustworthy, cooperative, religious, outgoing and sensitive Idealistic
E - ENTERPRISING	Like to work with other people Good at influencing, leading, motivating, persuading and performing.	 Ambitious, adventurous, optimistic, social and self confident Domineering and talkative
C - CONVENTIONAL	 Like to work with data and in structured situations Good at designing new processes, working with numbers, organizing and following rules and procedures 	 Careful, efficient, systematic and diligent Thrifty



ABILITIES ASSESSMENT RESULTS

Abilities are enduring capabilities to accomplish a wide range of tasks effectively and thus are critical to determine a persons capability match to a career and keep the employer satisfied.



VERBAL ABILITY

Individuals ability to understand the meaning of words and use them effectively in good communication while speaking, listening or writing.

IDEA GENERATION AND REASONING

Individuals ability to come up with original ideas, fluency of ideas, problem recognition, reasoning abilities, information ordering, processing and effective problem solving.

QUANTITATIVE ABILITIES

Individuals ability to use math skills and logical thinking to solve problems in everyday situations. Also indicates ability to gather, sort and make sense of all information related to a problem and then being able to explain ones decision.

MEMORY

Individuals ability to remember information such as words, numbers, pictures, and procedures.

PERCEPTION SPEED

Individuals ability to acquire and organize visual information for objects, pictures and drawing. Also indicates ability to quickly identify patterns and accurately compare similarities and differences among sets of letters, numbers, objects, pictures, or patterns.

SPATIAL ABILITY

Individuals ability to form pictures of objects in ones mind. It also involves easily understanding how drawings represent real objects and correctly imagining how parts fit together.

ATTENTIVENESS

Individuals ability to concentrate on a task over a period of time without being distracted and to be able to shift back and forth between two or more activities or sources of information (such as speech, sounds, touch, or other sources).

MOTOR COORDINATION

Individuals ability to quickly and accurately coordinate eyes with hands or fingers when making precise hand movements.

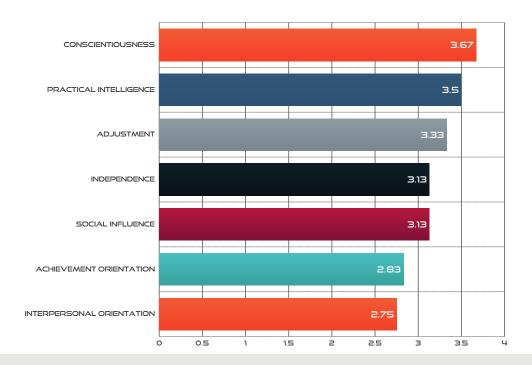
ENDURANCE / STAMINA

Individuals ability to exert oneself physically over long periods of time without getting winded or out of breath.



WORK STYLE ASSESSMENT RESULTS

Work Style represents personality, temperament and cognitive factors that influence a individuals work related aspects and as personality related research has shown it as a core human values with an application and validity across cultures. The work style measures are build utilizing constructs from multiple personality assessment models like Five Factor Model, Big 5, Hogan etc. Your results on the 7 broad dimensions are presented below.



ACHIEVEMENT ORIENTATION

Indicates the level of personal goal setting, trying to succeed at the goals set, and striving to be competent in ones work and other endeavors.

SOCIAL INFLUENCE

Indicates the level of an individuals impact on others and level of energy and leadership in their work and other situations.

INTERPERSONAL ORIENTATION

Indicates the level of pleasantness, cooperation, sensitivity and ease to get along with others and a preference for associating and working with others.

ADJUSTMENT

Indicates the level of maturity, poise, flexibility and restraint to cope with pressure stress, criticism, setbacks in handling personal and work related problems etc.

CONSCIENTIOUSNESS

Indicates the level of dependability, commitment in doing a job correctly and carefully and being trustworthy, accountable and attentive to details.

INDEPENDENCE

Indicates the level of independence and autonomous working, an own way of doing things, guiding oneself with little or no supervision and depending mainly on oneself to get a job done.

PRACTICAL INTELLIGENCE

Indicates the level of capability to generate new ideas and thinking through things logically.



RECOMMENDED CLUSTER # 1

Education and Training

Careers in Education and training cluster involves guiding and training people. The pathways and occupations in this cluster are spread across administrative jobs, support activities, coaching and teaching. The opportunities in this cluster are in schools, undergraduate and post graduate colleges and universities as well as in industry for training professionals. In most countries this cluster provides the largest number of organized full time and part time jobs.



TOP RECOMMENDED PATHWAYS

Teaching/Training 59.67%

Administration and Administrative Support 54.5%

Professional Support Services 47.33%

POPULAR SUBJECT STREAMS

Humanities, Science (Maths), Science (Biology), Commerce

POPULAR SUBJECT CHOICES

Languages / Literature, Social Studies, Sociology, Psychology, Philosophy, Mathematics, Science, Political Science, History, Multimedia and Web Technology, Physical Education

EDUCATION CHOICES

Follow links below to know more about UG/PG courses and colleges-


- · Education
- o Humanities & Social Science
- o BBA/MBA



RECOMMENDED CLUSTER # 2

Science, Technology, Engineering and Mathematics

Careers in the Science, technology, engineering, and mathematics cluster involve working on scientific research and in planning and design products and systems. Pathways and occupations in this cluster involve diverse activities like overseing the construction of roads and bridges, developing new systems and methods to prevent diseases, designing and conceptualizing new products and services. There are also workers in this cluster that provide support to the activities done be scientists, mathematicians, or engineers.



TOP RECOMMENDED PATHWAYS

Science and Math

57.83%

Engineering and Technology

52.5%

POPULAR SUBJECT STREAMS

Science (Maths), Science (Biology), Science (Maths & Biology)

POPULAR SUBJECT CHOICES

Mathematics, Physics, Chemistry, Biology, Bio Engineering Graphics, Electronics / Computer Networking / Embedded , Technology Educations

EDUCATION CHOICES

Follow links below to know more about UG/PG courses and colleges-

- Science
- Engineering
- BCA/MCA
- Education



RECOMMENDED CLUSTER #3

Human Services

Careers in the Human services cluster help individuals and families meet their personal needs. As part of this cluster there are several pathways and occupations and these involve working in government offices, hospital, nonprofit organizations, hotels, or schools. Several individuals working in this cluster are also self - employed. Work in this cluster involve helping students with career and education choices, providing personal care and other services or providing counseling and support.



TOP RECOMMENDED PATHWAYS

Counseling and Mental Health Services

Family and Community Services

55.33%

Early Childhood Development and Services

53.67%

POPULAR SUBJECT STREAMS

Humanities, Commerce

POPULAR SUBJECT CHOICES

Languages / Literature, Sociology, Psychology, Philosophy, Home Science, Foreign Languages, Social Work, Physical Education

EDUCATION CHOICES

Follow links below to know more about UG/PG courses and colleges-

- o Humanities & Social Science
- o Tourism Hotel Management
- o BBA/MBA
- Fine Arts



OTHER RECOMMENDED PATHWAYS

You can also explore these Clusters:Pathways



Cluster: Government and Public Administration Pathway: Planning



Cluster : Marketing, Sales and Service Pathway : Marketing Information Management and Research



Cluster : Health Science Pathway : Biotechnology Research and Development



Cluster: Law, Public Safety, Corrections and Security Pathway: Legal Services



Cluster : Business, Management and Administration Pathway : Business Analysis

RECOMMENDED INDUSTRIES

Explore these links for details of Industries



GOVERNMENT



EDUCATIONAL SERVICES

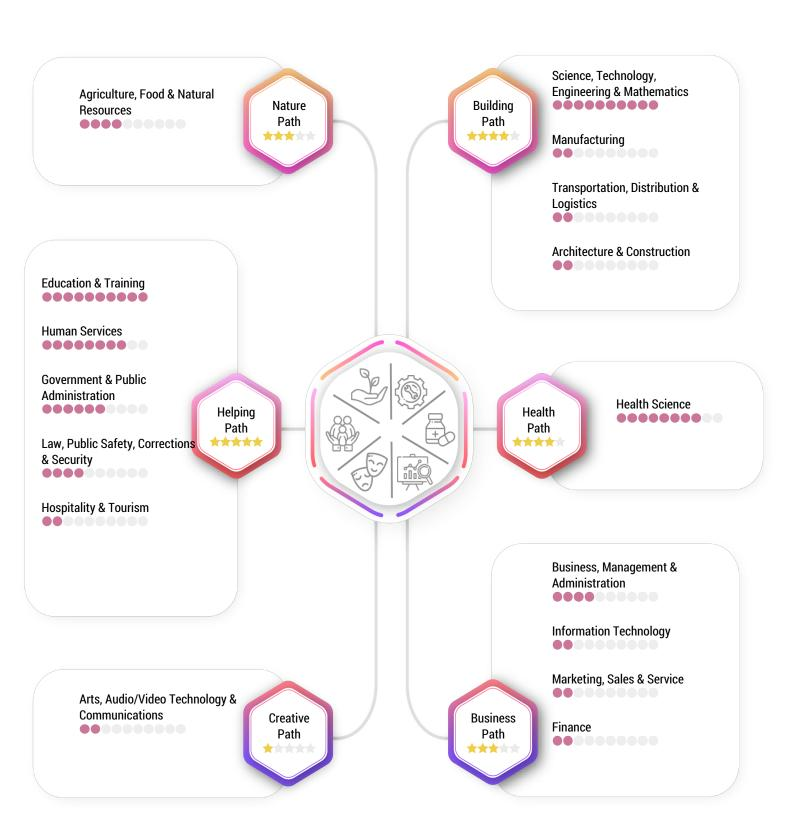


PROFESSIONAL SCIENTIFIC AND TECHNICAL SERVICES



CAREER PATH RATINGS

The career suggestions made are career paths and clusters which will help you understand your best matches in the world of work.



"Nothing happens until you decide. Make a Decision and watch your life move forward."

- Oprah



For any Further guidance and clarification contact us







